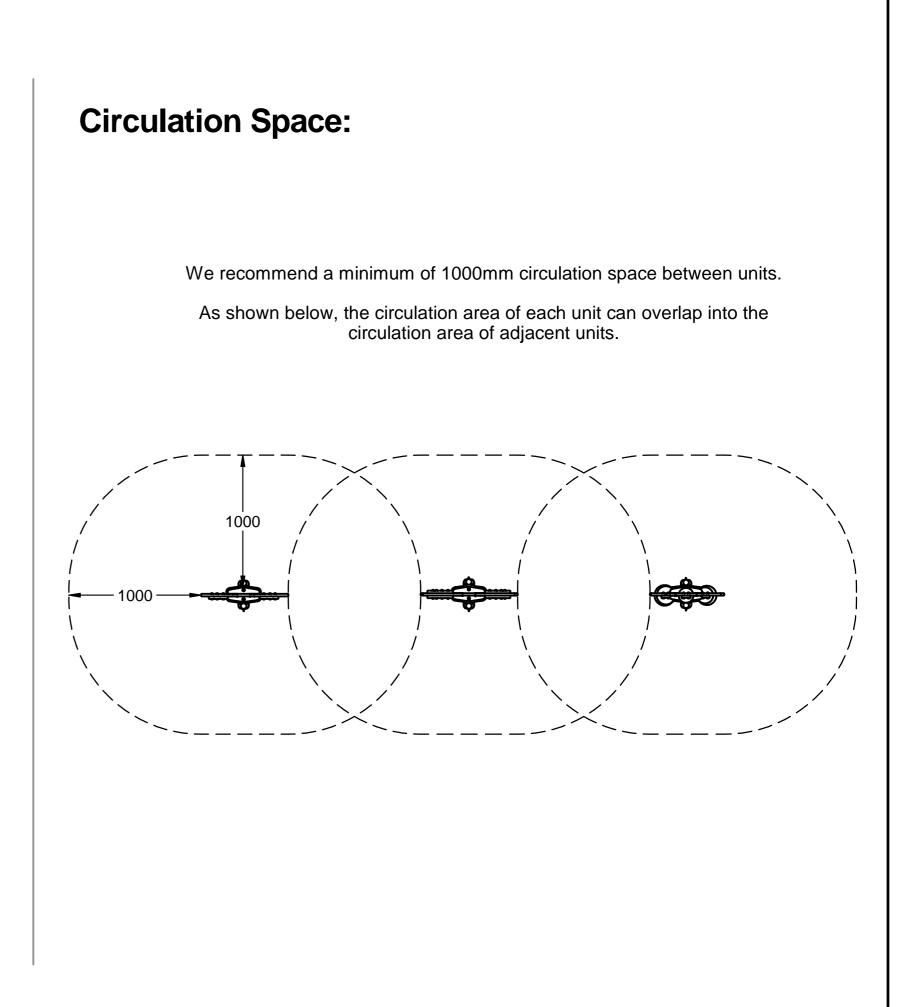


FIMUSYM7-AL-WP - Symphony No7 Musical Set



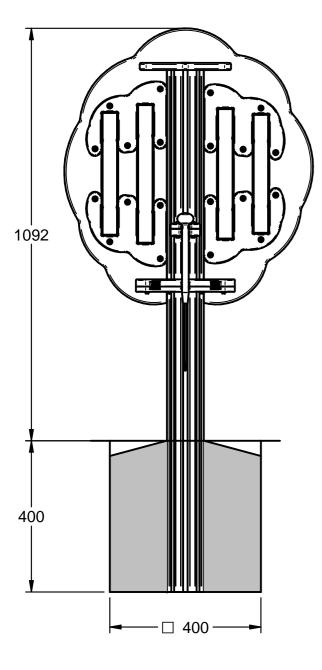
Maintenance Inspection

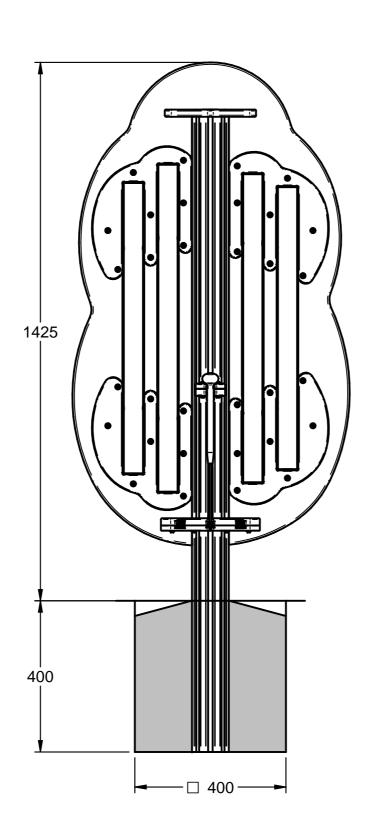
WHAT TO DO
stemming from vandalism, intensive use or unusual weather
g or broken parts
protective covers are in place
below and around equipment
uipment, or the part concerned is operating correctly
joints and stability of the equipment and tighten or replace if necessary
r wear and tear and replace if necessary
g of equipment and any stainless steel parts with water and detergent
lus:
pring system
ng, mechanical and electrical parts are operating correctly
ndition of any paintwork or galvanizing – repaint / touch up if necessary

Modification				Date	Approved		
New Drawing			1	4/12/20	RW		
Spitfire R	oad, Old Sarum, Salisbu	Jry					
Wil	tshire, SP4 6GB, UK						
Tel: +44 (0)1722 349 793					hr		
www.fahr-industries.com				U			
This document, including the copyright therein, is the property of Fahr Industries Ltd and may not be utilised for any purpose or reproduced, or transmitted to any third party without prior written consent.							
$\bigcirc \bigcirc$	All Dimensions in mm	1 of	of 2 Not		To Scale		
Drg By	Richard Willstrop						

Installation Instructions

Foundation Details:

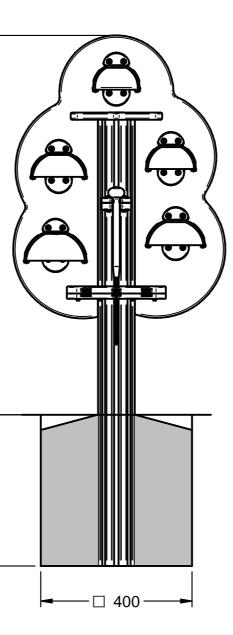




FIMUSYM7-AL-WP - Symphony No7 Musical Set







1004

400



Approx. Unit Weight: 58.5kg total

Modification				Date	Approved			
New Drawing			1	4/12/20	RW			
Spitfire R	oad, Old Sarum, Salisbu	ıry						
Wilt	tshire, SP4 6GB, UK		Г					
Tel: +44 (0)1722 349 793				-2	ĥr			
www	v.fahr-industries.com			U				
This document, including the copyright therein, is the property of Fahr Industries Ltd and may not be utilised for any purpose or reproduced, or transmitted to any third party without prior written consent.								
Θ	All Dimensions in mm	2 0	of 2	Not	To Scale			
Drg By	Richard Willstrop							